ESF / ESF Reporting / HEER - 079417399 - Year Three - Page 19 - Review

HEER

Recipient Reporting Data Collection - Year Three

Last Modified: cathy.aquino@bridgevalley.edu - 3/19/2023, 10:53:25 AM

Page 19 - Review **General Information** Institutions must provide complete answers to each question. Institutional Identifiers and Contact Information: Institution Name DUNS# UEI (SAM) BRIDGEVALLEY COMMUNITY & TECHNICAL COLLEGE 079417399 SMZLO48FEJF4 Identify the applicable OPEID(s) for this annual report: OPEID 04038600 Identify the applicable IPEDS unitid(s) for this annual report: Unitid 484932 For this annual report, please report on these HEERF grant PR/Award Numbers: PR/Award Number (Program) / Award Amount P425E201241 (Student Aid) / \$0 PR/Award Number (Program) / Award Amount P425E202917 (Student Aid) / \$3,955,433 PR/Award Number (Program) / Award Amount P425F202032 (Institutional Portion) / \$5,146,938 Did you expend all of your HEERF I, II, & III funds available prior to the end of Yes No the reporting period, making this your final annual report? If your institution did not expend all available HERF grant funds by the end of the reporting period, and will not have any HERF expenditures to report after the current reporting period, please respond "YES" indicating that this will be your final annual report.

In Progress

Websites

- 3) Reporting on institution websites:
- a) HEERF quarterly reporting webpage URL:

Quarterly Reporting URL www.bridgevallev.edu

Student and Institutional Portion Reporting: Provide all active website URLs posted by your campus, or by the institution on behalf of your campus(es), as required by the public posting requirement from the May 13, 2021 notice in the Federal Register² for the student and institutional portion including any active URLs that provide archived information.³

Student and Institutional Portion URL www.bridgevalley.edu

How Aid Helped

^

- 4) How has HEERF helped your institution and your students?
- a) HEERF enabled my institution to continue offering planned programs (i.e., programs of study listed in our course catalog) that were at risk of discontinuation due to pandemic-related factors

Strongly disagree	Disagree	Neutral	Agree	Strongly agree	N/A	Unable to Determine
-------------------	----------	---------	-------	----------------	-----	---------------------

b) HEERF enabled my institution to keep student net prices similar to pre-pandemic levels

Strongly disagree Disagree Neutral	Agree	Strongly agree	N/A	Unable to Determine
------------------------------------	-------	----------------	-----	---------------------

Net price refers to costs covered by students and their families and is calculated by adding tuition, fees, books, supplies, and living costs and subtracting grant and/or scholarship aid (e.g., Pell grants, school-based grants, merit scholarships)

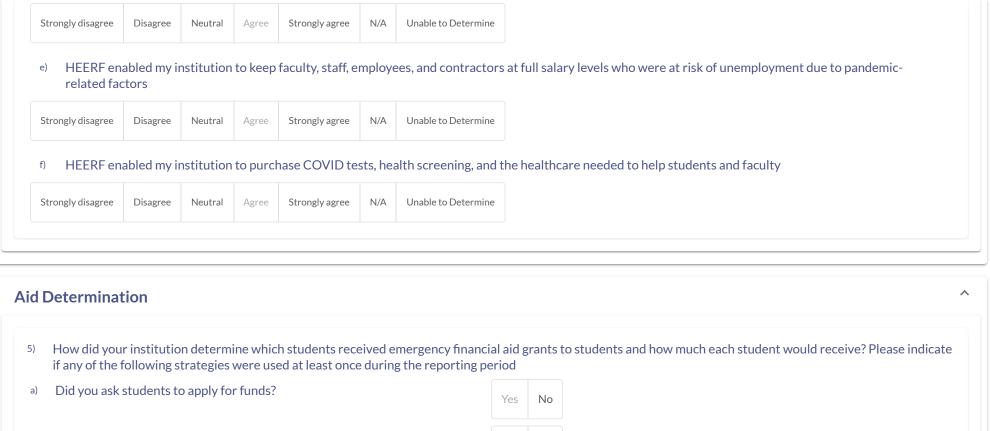
c) HEERF enabled my institution to keep students enrolled by providing them with electronic devices and Internet access

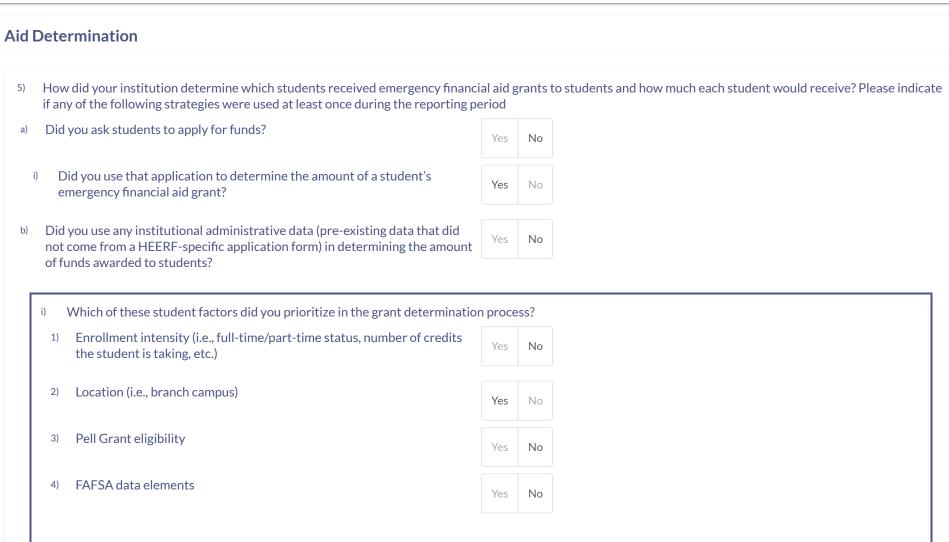
Strongly disagree	Disagree	Neutral	Agree	Strongly agree	N/A	Unable to Determine	
-------------------	----------	---------	-------	----------------	-----	---------------------	--

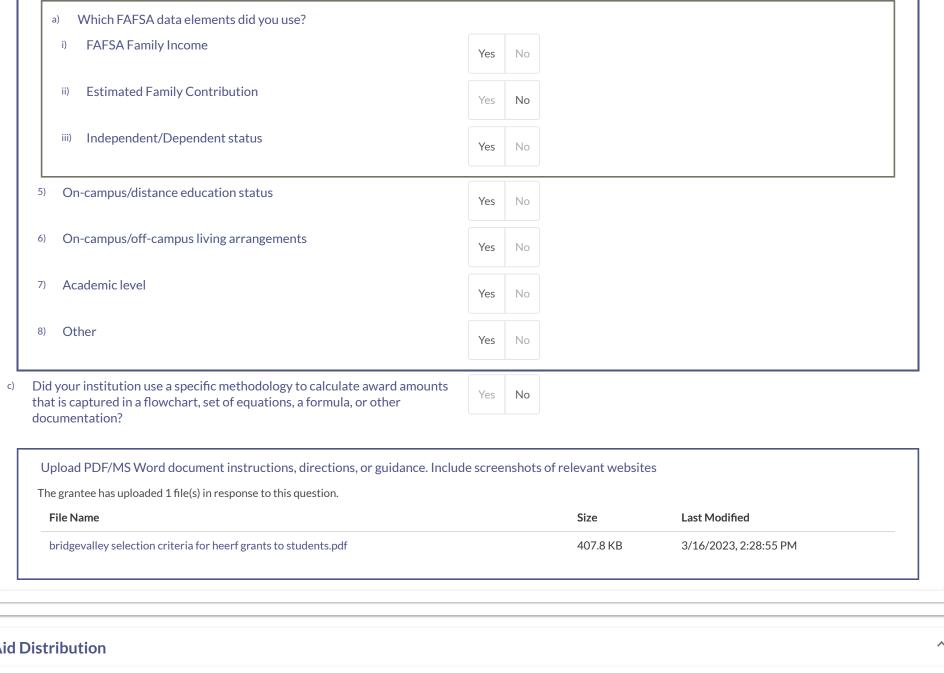
d) HEERF enabled my institution to keep students enrolled who were at risk of dropping out due to pandemic-related factors by providing direct financial support to students

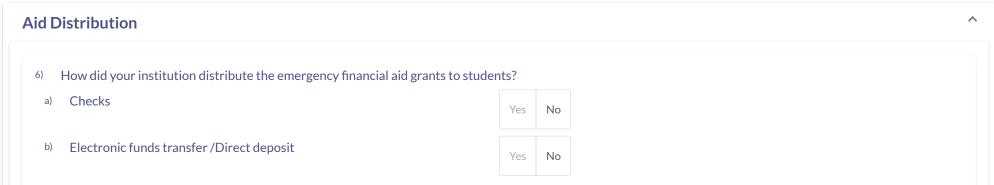
²See https://www.federalregister.gov/d/2021-10196

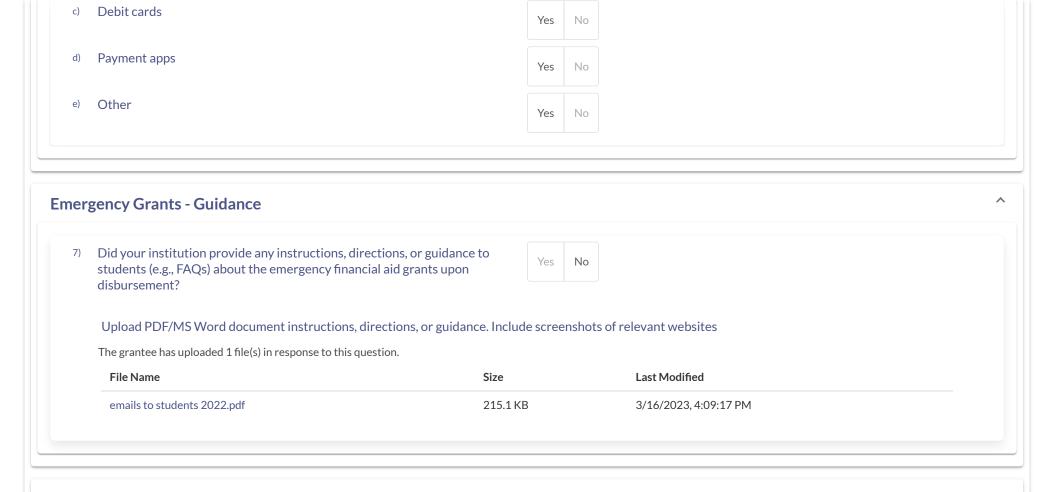
³Include active landing/portal page(s) for quarterly reporting webpage(s). In addition, report any active quarterly reporting webpage(s) not referenced or linked from landing or portal pages including those that were published prior to quarterly reporting guidance (https://www2.ed.gov/about/offices/list/ope/heerfquarterlyreport2022.pdf)











Emergency Grants - Counts, Student, and Institution Funds

- What percentage of students received emergency grants and how much did students receive in emergency grants by fund type and student type?

 Note: Institutions must provide complete answers to each question.
- a) Complete the following table:
 When IPEDS definitions apply (categories labeled with "(IPEDS categories)" in the form), use the same category for each student that is used to report to IPEDS. For the second and third annual HEERF reports (reporting on calendar years 2021 and 2022 in early 2022 and early 2023 respectively), if a student is not reported to IPEDS, for example because they are not enrolled for credit in courses that could lead to an award, then report that student under "Students not categorized in IPEDS." In the fourth, and fifth annual HEERF reports "Students not categorized in IPEDS" will no longer be an option in the form and institutions will need to track all of their students (regardless of if they would be included in IPEDS enrollment counts) and categorize them using the IPEDS classification methodology

Emergency Financial Aid Grants Awarded to Students: Report only disbursements related to Emergency Financial Aid Grants including using those grants to satisfy outstanding accounts. Any disbursements unrelated to Emergency Financial Aid Grants should not be included in the reported expenditures

Undergraduate ₆ full-time ₈ Pell grant recipients ₉	Undergraduate ₆ full-time ₈ Non- Pell grant recipients ₁₀	Undergraduate ₆ part-time Pell grant recipients	Undergraduate ₆ part-time Non- Pell grant recipients	Graduate full- time recipients	Graduate part-time recipients	Other ₇	Total
--	--	--	---	--------------------------------------	-------------------------------------	--------------------	-------

	Undergraduate ₆ full-time ₈ Pell grant recipients ₉	Undergraduate ₆ full-time ₈ Non- Pell grant recipients ₁₀	Undergraduate ₆ part-time Pell grant recipients	Undergraduate ₆ part-time Non- Pell grant recipients	Graduate full- time recipients	Graduate part-time recipients	Other ₇	Total
Number of Students How many students were enrolled? (unduplicated count for the reporting period)	Number 452	Number 388	Number 181	Number 457	Number O	Number O	Number O	Total 1,478
Number of HEERF Student Recipients – Emergency Grants to Students (unduplicated) How many students received HEERF emergency financial aid grants? (unduplicated across all HEERF sections)	Number 434	Number 364	Number 171	Number 416	Number O	Number O	Number O	Total 1,385
HEERF (a)(1) Student Aid Portion Amount Disbursed What was the amount disbursed directly to students as Emergency Financial Aid Grants?	Amount \$ 295,470.00	Amount \$ 117,730.00	Amount \$ 53,665.00	Amount \$ 55,167.00	Amount \$ 0.00	Amount \$ 0.00	Amount \$ 0.00	Total \$522,032.00
HEERF (a)(1) Student Aid Portion Amount Disbursed What was the amount of Emergency Financial Aid Grants applied to satisfy student's outstanding account balance upon receiving affirmative written consent from students to do so? If funds were not used for this purpose, report \$0. Include only amounts that benefited students who directly received Emergency Financial Aid Grants.	Amount \$ 0.00	Amount \$ 0.00	Amount \$ 0.00	Amount \$ 0.00	Amount \$ 0.00	Amount \$ 0.00	Amount \$ 0.00	Total \$0.00
HEERF (a)(1) Institutional Portion Amount Disbursed What was the amount disbursed directly to students as Emergency Financial Aid Grants?	Amount \$ 0.00	Amount \$ 0.00	Amount \$ 0.00	Amount \$ 0.00	Amount \$ 0.00	Amount \$ 0.00	Amount \$ 0.00	Total \$0.00

	Undergraduate ₆ full-time ₈ Pell grant recipients ₉	Undergraduate ₆ full-time ₈ Non- Pell grant recipients ₁₀	Undergraduate ₆ part-time Pell grant recipients	Undergraduate ₆ part-time Non- Pell grant recipients	Graduate full- time recipients	Graduate part-time recipients	Other ₇	Total
HEERF (a)(1) Institutional Portion Amount Disbursed What was the amount of Emergency Financial Aid Grants applied to satisfy student's outstanding account balances upon receiving affirmative written consent from students to do so? If funds were not used for this purpose, report \$0. Include only amounts that benefited students who directly received Emergency Financial Aid Grants. If funds were used to discharge account balances as lost revenue using institutional funds without affirmative written consent, do not report here, report in 9b as unpaid student accounts receivable or other student account debts.	Amount \$ 0.00	Amount \$ 0.00	Amount \$ 0.00	Amount \$ 0.00	Amount \$ 0.00	Amount \$ 0.00	Amount \$ 0.00	Total \$0.00

⁶For students in both undergraduate and graduate categories, classify as a graduate student.

Emergency Grants - (a)(2), (a)(3), and (a)(4) Funds

Your institution did not receive an award from these programs.

Emergency Grants - Min/Max, Calculated Totals, and Averages

What percentage of students received emergency grants and how much did students receive in emergency grants by fund type and student type?

Note: Institutions must provide complete answers to each question.

 $^{^{7}} Students\ that\ are\ not\ considered\ undergraduate\ or\ graduate\ students, for\ example, non-credit\ students.$

⁸For students who had multiple enrollment intensities, classify as full-time.

⁹Designate the student as a Pell grant recipient if the student was a Pell grant recipient at any time within the applicable reporting period.

¹⁰Includes non-FAFSA filers.

a) Complete the following table:

When IPEDS definitions apply (categories labeled with "(IPEDS categories)" in the form), use the same category for each student that is used to report to IPEDS. For the second and third annual HEERF reports (reporting on calendar years 2021 and 2022 in early 2022 and early 2023 respectively), if a student is not reported to IPEDS, for example because they are not enrolled for credit in courses that could lead to an award, then report that student under "Students not categorized in IPEDS." In the third, fourth, and fifth annual HEERF reports "Students not categorized in IPEDS" will no longer be an option in the form and institutions will need to track all of their students (regardless of if they would be included in IPEDS enrollment counts) and categorize them using the IPEDS classification methodology

Emergency Financial Aid Grants Awarded to Students: Report only disbursements related to Emergency Financial Aid Grants including using those grants to satisfy outstanding accounts. Any disbursements unrelated to Emergency Financial Aid Grants should not be included in the reported expenditures

	Undergraduate ₆ full-time ₈ Pell grant	Undergraduate ₆ full-time ₈ Non- Pell grant	Undergraduate ₆ part-time Pell grant recipients	Undergraduate ₆ part-time Non- Pell grant	Graduate full- time recipients	Graduate part-time recipients	Other ₇	Total
Minimum and maximum award Minimum (non-zero amount) combined (combined across HEERF funds) amount awarded to any one student who received any HEERF funds.	Amount \$ 250.00	Amount \$ 250.00	Amount \$ 100.00	Amount \$ 100.00	Amount \$ 0.00	Amount \$ 0.00	Amount \$ 0.00	Overall Minimum \$100.00
Minimum and maximum award Maximum combined (combined across HEERF funds) amount awarded to any one student who received any HEERF funds.	Amount \$ 1,655.00	Amount \$ 1,205.00	Amount \$ 1,280.00	Amount \$ 1,205.00	Amount \$ 0.00	Amount \$ 0.00	Amount \$ 0.00	Overall Maximum \$1,655.00
HEERF Amount of Grants Disbursed What was the amount of grants disbursed to students through all HEERF funds?	Amount \$295,470.00	Amount \$117,730.00	Amount \$53,665.00	Amount \$55,167.00	Amount \$0.00	Amount \$0.00	Amount \$0.00	Total \$522,032.00
Average HEERF Amount Awarded Among students who received HEERF emergency financial aid grants, what was the average award amount per student?	Amount \$680.81	Amount \$323.43	Amount \$313.83	Amount \$132.61	Amount	Amount	Amount	Total \$376.92

 $^{^6\}mbox{For}$ students in both undergraduate and graduate categories, classify as a graduate student.

⁷Students that are not considered undergraduate or graduate students, for example, non-credit students.

⁸For students who had multiple enrollment intensities, classify as full-time.

⁹Designate the student as a Pell grant recipient if the student was a Pell grant recipient at any time within the applicable reporting period.

¹⁰Includes non-FAFSA filers.

- 8) What percentage of students received emergency grants and how much did students receive in emergency grants by fund type and student type?

 Note: Institutions must provide complete answers to each question.
- b) Among the students enrolled in your institution, how many were NOT Title IV eligible throughout their enrollment during the reporting period?

 Enrolled Students Not Eligible
 647

Based on the Department's Final Regulations issued on May 14, 2021 (86 FR 26608, available at https://www.federalregister.gov/d/2021-10190), students are not required to be eligible for Title IV student financial aid in order to receive HEERF emergency financial aid grants. Title IV eligibility for this question is based on the number of students for whom the institution has received an Institutional Student Information Record (ISIR) plus the number of students who completed any alternative form developed by the institution. In reporting these data, students should be classified as Title IV eligible if they were determined to be Title IV eligible at any point during the reporting period.

- i) The percentage of students enrolled in your institution who were NOT Title IV eligible throughout their enrollment during the reporting period is Percentage of Enrolled Students Not Eligible 43.78%
- c) Among students who received emergency financial aid grants, how many were NOT Title IV eligible throughout their enrollment during the reporting period?

 Students Not Eligible Who Received Grants

 573
 - i) The percentage of students who received emergency financial aid grants who were not Title IV eligible throughout their enrollment during the reporting period is

 Percentage of Students Not Eligible Who Received Grants

Percentage of Students Not Eligible Who Received Grants 41.37%

Emergency Grants - Race/Ethnicity

- What percentage of students received emergency grants and how much did students receive in emergency grants by fund type and student type?

 Note: Institutions must provide complete answers to each question.
- d) What number of students were enrolled, what number received emergency grants, and how much grant aid did the students receive by IPEDS race/ethnicity categories?

Race/Ethnicity (IPEDS categories)	Enrolled student count (unduplicated)	Number of students who received at least one Emergency Financial Aid Grant (unduplicated)	What was the total amount of Emergency Financial Aid Grants disbursed to students through all HEERF funds?	Average HEERF Amount Awarded
American Indian or Alaska Native	Count 8	Number 8	Amount \$ 3,575.00	Amount \$446.88

d) What number of students were enrolled, what number received emergency grants, and how much grant aid did the students receive by IPEDS race/ethnicity categories?

Race/Ethnicity (IPEDS categories)	Enrolled student count (unduplicated)	Number of students who received at least one Emergency Financial Aid Grant (unduplicated)	What was the total amount of Emergency Financial Aid Grants disbursed to students through all HEERF funds?	Average HEERF Amount Awarded
Asian	Count	Number	Amount	Amount
	10	10	\$ 3,540.00	\$354.00
Black or African American	Count	Number	Amount	Amount
	73	67	\$ 31,680.00	\$472.84
Hispanic/Latino	Count	Number	Amount	Amount
	22	22	\$ 10,270.00	\$466.82
Native Hawaiian or Other Pacific	Count 2	Number	Amount	Amount
Islander		2	\$ 950.00	\$475.00
White	Count 1,210	Number 1,135	Amount \$ 426,330.00	Amount \$375.62
Two or more races	Count	Number	Amount	Amount
	31	31	\$ 10,550.00	\$340.32
Race/ethnicity unknown	Count	Number	Amount	Amount
	122	110	\$ 35,137.00	\$319.43
Nonresident alien	Count 0	Number O	Amount \$ 0.00	Amount
Students not categorized in IPEDS	Count 0	Number O	Amount \$ 0.00	Amount

- 8) What percentage of students received emergency grants and how much did students receive in emergency grants by fund type and student type?

 Note: Institutions must provide complete answers to each question.
- e) What number of students were enrolled, what number received emergency grants, and how much grant aid did the students receive by IPEDS gender categories?

Gender/Age (IPEDS categories)	Enrolled student count (unduplicated)	Number of students who received at least one Emergency Financial Aid Grant (unduplicated)	What was the total amount of grants disbursed to students through all HEERF funds?	Average HEERF Amount Awarded
Men	Count	Number	Amount	Amount
	646	598	\$ 183,470.00	\$306.81
Women	Count	Number	Amount	Amount
	832	787	\$ 338,562.00	\$430.19
Students not categorized in IPEDS	Count O	Number O	Amount \$ 0.00	A

What number of students were enrolled, what number received emergency grants and how much grant aid did the students receive by IPEDS age categories? Institutions should follow IPEDS Fall enrollment guidelines (https://nces.ed.gov/ipeds/use-the-data/survey-components/8/fall-enrollment) for when to capture a student's age. For example, institutions operating on a traditional academic year calendar (semester, trimester, quarter, or 4-1-4) report Fall enrollment as of the institution's official fall reporting date or October 15. Institutions operating on a calendar that differs by program or that enrolls students on a continuous basis (referred to as program reporters) report Fall enrollment as students enrolled any time during the period August 1 and October 31.

Ages 25 and older	Count	Number	Amount	Amount
	776	730	\$ 255,427.00	\$349.90
Ages 24 and younger	Count	Number	Amount	Amount
	702	655	\$ 266,605.00	\$407.03
Age not available in administrative records (e.g., IPEDS, FAFSA, etc.)	Count O	Number O	Amount \$ 0.00	Amount

Institutional Expenditures

9) Institutional expenditures

a) Provide the total amount of HEERF funds expended during the reporting period on each of the following categories:

al Aid Grants to students.	
Amount in (a)(2) dollars, if applicable \$0.00	Amount in (a)(3) dollars, if applicable \$0.00
o cover student outstanding account balances for c	costs such as debt forgiveness, room, board, tuition, or fees.
Amount in (a)(2) dollars, if applicable \$0.00	Amount in (a)(3) dollars, if applicable \$0.00
inistrative costs charged on the grants.	
Amount in (a)(2) dollars, if applicable \$0.00	Amount in (a)(3) dollars, if applicable $\$0.00$
l technology hardware to students, such as laptops	s or tablets, or covering the added cost of technology fees.
Amount in (a)(2) dollars, if applicable $$0.00$	Amount in (a)(3) dollars, if applicable $$0.00$
n-speed internet to students or faculty to transition	n to an online environment.
Amount in (a)(2) dollars, if applicable \$ 0.00	Amount in (a)(3) dollars, if applicable \$ 0.00
	\$0.00 cover student outstanding account balances for company to the students of the students

Subsidizing off-campus housing costs due to dormitory closures or decisions to limit housing to one student per room; subsidizing housing costs to reduce housing density; paying for hotels or other off-campus housing for students who need to be isolated; paying travel expenses for students who need to

\$ 0.00	\$0.00	\$ 0.00
Explanatory Notes n/a		
Subsidizing food service to reduce den social distancing.	sity in eating facilities, to provide pre-packaged me	eals, or to add hours to food service operations to accommodate
Amount in (a)(1) institutional dollars $\$ 0.00$	Amount in (a)(2) dollars, if applicable $\$0.00$	Amount in (a)(3) dollars, if applicable \$ 0.00
Explanatory Notes n/a		
Costs related to operating additional c operations.	lass sections to enable social distancing, such as th	nose for hiring more instructors and increasing campus hours of
Amount in (a)(1) institutional dollars $\$0.00$	Amount in (a)(2) dollars, if applicable $\$0.00$	Amount in (a)(3) dollars, if applicable $\$0.00$
Explanatory Notes n/a		
(ALN 84.425J; T84.425K; 84.425L; 84.425M). Specifi	103), signed into law by President Biden on March 15, 2022, expanded in cally, IHEs that received HEERF (a)(2) grant funds now may expend them e commencing any renovations, construction, or real property projects su	the allowable uses of funds for IHEs that received funds under the HEERF (a)(2) programs m on the acquisition of real property, renovations, or construction related to preventing, upported by HEERF (a)(2) grant funds, grantees must receive approval for the project from th
Amount in (a)(2) dollars, if applicable $\$ 0.00$		
	nal instructional equipment and supplies (such as la s during a single class period and to provide time fo	aboratory equipment or computers) to reduce the number of or disinfection between uses.
Amount in (a)(1) institutional dollars \$ 13,927.00	Amount in (a)(2) dollars, if applicable $$0.00$	Amount in (a)(3) dollars, if applicable \$ 0.00
Explanatory Notes n/a		

Amount in (a)(3) dollars, if applicable

leave campus early due to coronavirus infections or campus interruntions Amount in (a)(1) institutional dollars

mount in (a)(1) institutional dollars 83,339.00	Amount in (a)(2) dollars, if applicable $\$ 0.00$	Amount in (a)(3) dollars, if applicable $$0.00$
Explanatory Notes		
n/a		
Purchasing, leasing, or renting additio etworks to parking lots or public spa		ng, or upgrading campus wi-fi access or extending open
mount in (a)(1) institutional dollars 837,627.00	Amount in (a)(2) dollars, if applicable $$0.00$	Amount in (a)(3) dollars, if applicable $$0.00$
explanatory Notes n/a mplementing evidence-based practic	es to monitor and suppress coronavirus in accordan	ce with public health guidelines
n/a mplementing evidence-based practic	tes to monitor and suppress coronavirus in accordan To the extent that campus safety and operations were not evidence-based, Amount in (a)(2) dollars, if applicable \$ 0.00	•
mplementing evidence-based practic iclude campus safety and operations activities here.	To the extent that campus safety and operations were not evidence-based, Amount in (a)(2) dollars, if applicable	describe those activities in the explanatory notes field. Amount in (a)(3) dollars, if applicable
mplementing evidence-based practic conclude campus safety and operations activities here. Smount in (a)(1) institutional dollars (230,466.00) Explanatory Notes n/a Conducting direct outreach to financi	To the extent that campus safety and operations were not evidence-based, Amount in (a)(2) dollars, if applicable \$ 0.00	Amount in (a)(3) dollars, if applicable \$0.00
mplementing evidence-based practic aclude campus safety and operations activities here. mount in (a)(1) institutional dollars 230,466.00 Explanatory Notes n/a Conducting direct outreach to financi amily member or independent student mount in (a)(1) institutional dollars	To the extent that campus safety and operations were not evidence-based, Amount in (a)(2) dollars, if applicable \$ 0.00 al aid applicants about the opportunity to receive a f	Amount in (a)(3) dollars, if applicable \$0.00
mplementing evidence-based practic conclude campus safety and operations activities here. Smount in (a)(1) institutional dollars (230,466.00) Explanatory Notes n/a Conducting direct outreach to financi	To the extent that campus safety and operations were not evidence-based, Amount in (a)(2) dollars, if applicable \$ 0.00 al aid applicants about the opportunity to receive a fount, or other circumstances, described in section 479/	Amount in (a)(3) dollars, if applicable \$0.00 innancial aid adjustment due to the recent unemployment of A of the Higher Education Act of 1965. Amount in (a)(3) dollars, if applicable

Purchasing faculty and staff training in online instruction; or paying additional funds to staff who are providing training in addition to their regular job

Replacing lost revenue from all sources.

Please see the Department's HEERF Lost Revenue FAQs (March 19, 2021) for more information regarding what may be appropriately included in an estimate of lost revenue.

Amount in (a)(1) institutional dollars \$857,134.00

responsibilities.

Amount in (a)(2) dollars, if applicable \$0.00

Amount in (a)(3) dollars, if applicable \$0.00

Explanatory Notes			
Other Uses of (a)(1) Institutional Portion funds. Amount in (a)(1) institutional dollars \$ 11,312.00			
Explanatory Notes Expenditures for items needed to work remotely and add	ministrative technology.	4	
Other uses of (a)(2) or (a)(3) funds, if applicable.	Amount in (a)(2) dollars, if applicable	Amount in (a)(3) dollars, if applicable	
Explanatory Notes n/a	\$ 0.00	\$0.00	
Annual Institutional Expenditures for each Program	m		
Amount in (a)(1) institutional dollars $$2,034,395.00$	Amount in (a)(2) dollars, if applicable \$0.00	Amount in (a)(3) dollars, if applicable $\$0.00$	
Total of Institutional Annual Expenditures Amount in all institutional dollars \$2,034,395.00			
evenue			^

Lost Re

Estimate how much of the lost revenue reported above came from revenue lost from each of the following sources: These categories are the categories described in Question 3 of the HEERF Lost Revenue FAQs (March 19, 2021, available at https://www2.ed.gov/about/offices/list/ope/heerflostrevenuefaqs.pdf).

Academic Resources

Estimated Amount \$0.00

Unpaid student accounts receivable or other student account debts (including tuition, fees, and institutional charges)

Room and board

Estimated Amount \$0.00

Enrollment declines, including reduced tuition, fees, and institutional charges

\$0.00

Estimated Amount \$0.00

Supported research

Estimated Amount

Estimated Amount \$425.055.00

Summer terms and camps

\$0.00

Auxiliary services sources

Cancelled ancillary events

Disruption of food service

Estimated Amount

\$0.00

Estimated Amount \$396,475.00

Estimated Amount \$0.00

Dormitory services

Estimated Amount \$0.00

Childcare services

Estimated Amount \$0.00

Estimated Amount

Use of facilities or venues, including external events such as weddings, receptions, or conferences (other than

facilities associated with sectarian instruction or religious worship)

Estimated Amount \$24,203.00

Bookstore revenue

Estimated Amount

\$0.00

Parking revenue

Estimated Amount \$0.00

Lease revenue

Estimated Amount \$0.00

Royalties

Estimated Amount \$0.00

Other operating revenue

Estimated Amount \$11,401.00

Total (a)(1) lost revenue funds

Total (a)(2) lost revenue funds

Total (a)(3) lost revenue funds

TOTAL LOST REVENUE HEERF

\$857,134.00

\$0.00

\$0.00

\$857,134.00

Estimated amounts need to sum to amounts reported in

9a

Briefly describe the "other operating revenue" reported above:

Vending commissions and testing fees

Enrollment - Academic

10) Provide the unduplicated count of students who were enrolled at least once as a degree/certificate seeking student within the reporting period and their enrollment status at the end reporting period. The three statuses (completed, withdrawn, and still enrolled) need to add up to the total number of students enrolled.

	Number of degree/certificate seeking students	Number of degree/certificate seeking students who completed a program at your institution during the reporting period	Number of degree/certificate seeking students who did not complete during the reporting period but were still enrolled at your institution (i.e., last enrollment record at the end of the reporting period is not a withdraw record)	Number of degree/certificate seeking students who did not complete and withdrew from your institution (i.e., no completion record during the reporting period and the last enrollment record at the end of the reporting period is a withdraw record)
Academic level UNDERGRADUATE STUDENTS For students in both undergraduate and graduate categories, classify as a graduate student	Number	Number	Number	Number
	1,478	340	1,064	74
Academic level GRADUATE STUDENTS For students in both undergraduate and graduate categories, classify as a graduate student	Number	Number	Number	Number
	O	O	O	O
Pell grant status (undergraduates only) PELL GRANT RECIPIENTS Designate the student as a Pell grant recipient if the student was a Pell grant recipient at any time within the applicable reporting period	Number	Number	Number	Number
	633	121	462	50
Pell grant status (undergraduates only) NON-PELL GRANT RECIPIENTS Designate the student as a Pell grant recipient if the student was a Pell grant recipient at any time within the applicable reporting period	Number	Number	Number	Number
	845	219	602	24
Enrollment intensity PART-TIME For students who had multiple enrollment intensities, classify as full-time	Number	Number	Number	Number
	638	124	481	33
Enrollment intensity FULL-TIME For students who had multiple enrollment intensities, classify as full-time	Number	Number	Number	Number
	840	216	583	41

^

Provide the unduplicated count of students who were enrolled at least once as a degree/certificate seeking student within the reporting period and their enrollment status at the end reporting period. The three statuses (completed, withdrawn, and still enrolled) need to add up to the total number of students enrolled.

Enrollment status for all degree/certificate-seeking students for the current reporting period

				and the second s	
a)	Complete the	following table	for the an	plicable reporting	neriod

		Number of degree/certificate seeking students	Number of degree/certificate seeking students who completed a program at your institution during the reporting period	Number of degree/certificate seeking students who did not complete during the reporting period but were still enrolled at your institution (i.e., last enrollment record at the end of the reporting period is not a withdraw record)	Number of degree/certificate seeking students who did not complete and withdrew from your institution (i.e., no completion record during the reporting period and the last enrollment record at the end of the reporting period is a withdraw record)
	hnicity (IPEDS categories) RICAN INDIAN OR ALASKA NATIVE	Number 8	Number 3	Number 5	Number O
Race/et	hnicity (IPEDS categories)	Number 10	Number 4	Number 6	Number O
	hnicity (IPEDS categories) KOR AFRICAN AMERICAN	Number 73	Number 10	Number 56	Number 7
	hnicity (IPEDS categories) ANIC/LATINO	Number 22	Number 5	Number 15	Number 2
	hnicity (IPEDS categories) VE HAWAIIAN OR OTHER PACIFIC NDER	Number 2	Number O	Number 1	Number 1
Race/et	hnicity (IPEDS categories)				

	Number	Number	Number	Number
	1,210	268	884	58
Race/ethnicity (IPEDS categories) TWO OR MORE RACES	Number	Number	Number	Number
	31	4	25	2
Race/ethnicity (IPEDS categories) RACE/ETHNICITY UNKNOWN	Number	Number	Number	Number
	122	46	72	4
Race/ethnicity (IPEDS categories) NONRESIDENT ALIEN	Number	Number	Number	Number
	O	O	O	O

Enrollment - Gender/Age

Provide the unduplicated count of students who were enrolled at least once as a degree/certificate seeking student within the reporting period and their enrollment status at the end reporting period. The three statuses (completed, withdrawn, and still enrolled) need to add up to the total number of students enrolled.

Enrollment status for all degree/certificate-seeking students for the current reporting period

Complete the following table for the applicable reporting period

	Number of degree/certificate seeking students	Number of degree/certificate seeking students who completed a program at your institution during the reporting period	Number of degree/certificate seeking students who did not complete during the reporting period but were still enrolled at your institution (i.e., last enrollment record at the end of the reporting period is not a withdraw record)	Number of degree/certificate seeking students who did not complete and withdrew from your institution (i.e., no completion record during the reporting period and the last enrollment record at the end of the reporting period is a withdraw record)
Gender (IPEDS categories) WOMEN	Number	Number	Number	Number
	832	190	600	42

Gender (IPEDS categories) MEN	Number	Number	Number	Number
	646	150	464	32
Age (IPEDS categories) AGES 25 AND OLDER	Number	Number	Number	Number
	776	206	527	43
Age (IPEDS categories) AGES 24 AND YOUNGER	Number	Number	Number	Number
	702	134	537	31
Age (IPEDS categories) AGE NOT AVAILABLE IN ADMINISTRATIVE RECORDS (E.G., IPEDS, FAFSA, ETC.)	Number	Number	Number	Number
	O	O	O	O

FTE Positions

Provide the number of full-time equivalent (FTE) positions as of the listed reporting dates by IPEDS categories. (The number of FTE positions includes all staff regardless of whether the position is funded by Federal, State, local, or other funds—including instructional and non-instructional staff and contractors—and equals the sum of the number of full-time positions plus the full-time equivalent of the number of part-time positions).

Instructional Staff

An occupational category that is comprised of staff who are either: 1) Primarily Instruction or 2) Instruction combined with research and/or public service. The intent of the Instructional Staff category is to include all individuals whose primary occupation includes instruction at the institution.

Full-time equivalent (FTE) positions as of November 1, 2022

180.26

Non-Instructional Staff

Full-time equivalent (FTE) positions as of November 1, 2022

80.24

Accreditor Approval

12) a)	Did your institution receive approval from your primary accreditor to offer dist Did your institution receive temporary approval from your primary accreditor to offer distance education?	Yes	ducatio No	on after the start of the national emergency?
b)	Did your institution receive permanent approval from your primary accreditor to offer distance education?	Yes	No	
c)	Provide the name of your institution's primary accreditor that provided tempor	ary and	d/or pe	ermanent approval
d)	Are you accredited by an agency that does not have distance education within its scope of recognition and therefore relied on COVID-19 flexibilities to offer distance education?	Yes	No	

Website Policies | API Documentation | Glossary | About the Data | Grantee Help | Data Download

ED.gov